

#### THE ADVENT SCHOOL

#### WINTER BREAK HOMEWORK ASSIGNMENTS

#### **SESSION (2024-25)**

NAME -

CLASS – I - \_



There's nothing better Than curling up with a good book and sitting In front of the fire on Winter evenings.

Page **1** of **21** 

Instructions:

- Writing should be neat and clean.
- Holiday homework for all subjects should be done in a separate three in one notebook.
- All the questions should be done in the same sequence as given in the worksheet.
- All the activity work should be done neatly.
- The child will be assessed for neat and presentable work.
- Parents can be facilitators for the child at home but let the child complete his/her own work independently.
- Homework must be submitted timely.

### <mark>ENGLISH</mark>

#### **EXERCISE-1**

Q. Look at the picture and answer the given questions in one line.



- 1. Who is reading a book?
- 2. What are Vijay and Raju doing?
- 3. Who is sitting on a branch in the tree?
- 4. What is Rita doing?
- 5. Who is painting a picture?

Page **3** of **21** 

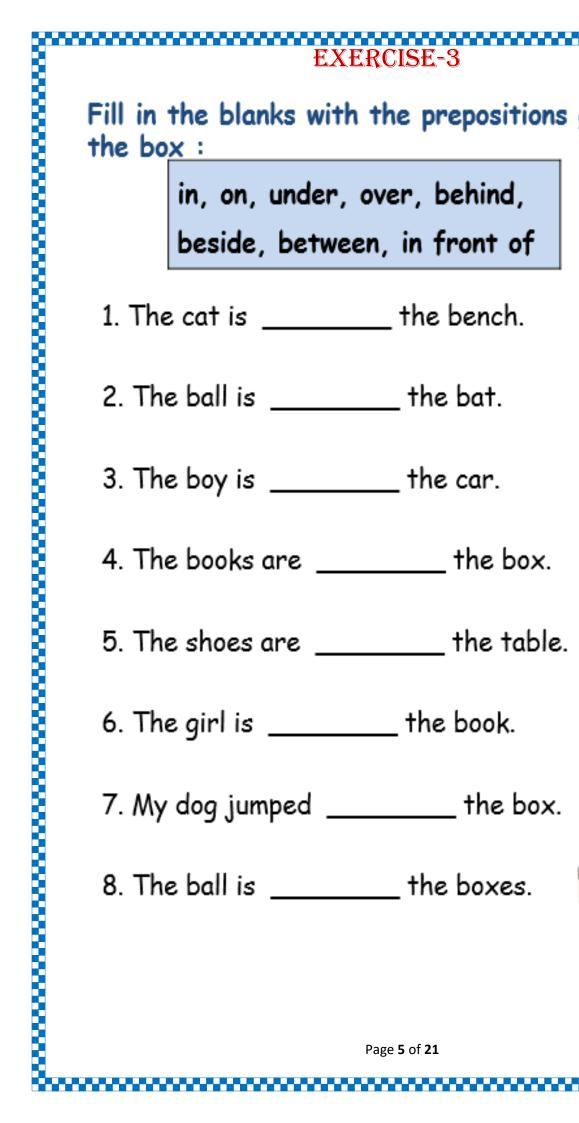
#### Q. Rewrite the sentences using capital letters and full stops.

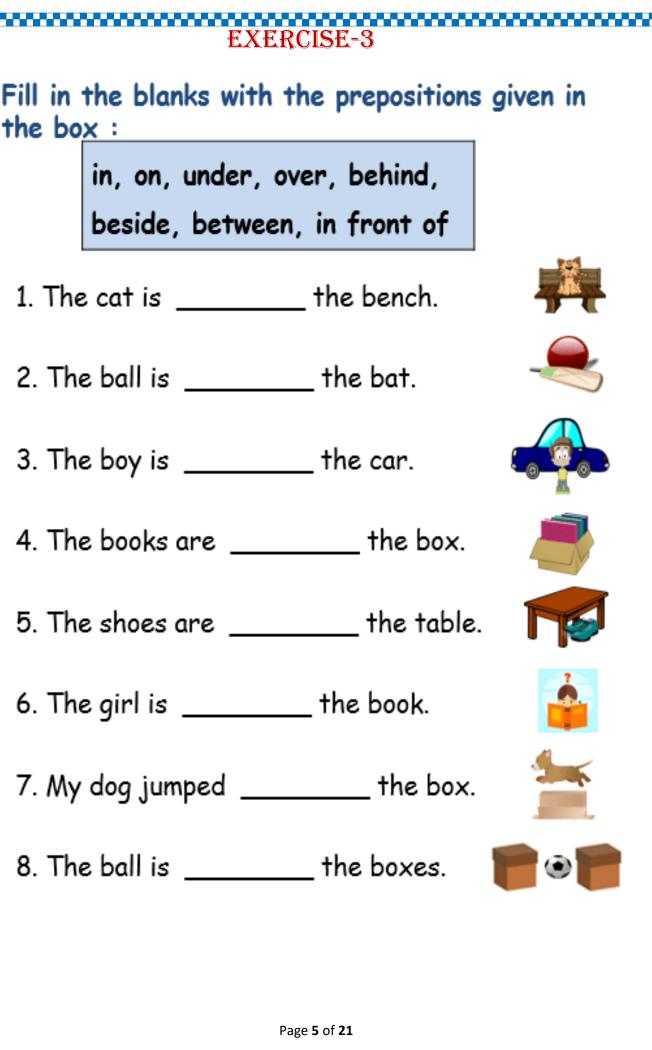
EXERCISE-2

- 1. i have a pet cat
- 2. that is my house
- 3. it is raining
- 4. i like cakes and buns
- 5. the bird is singing

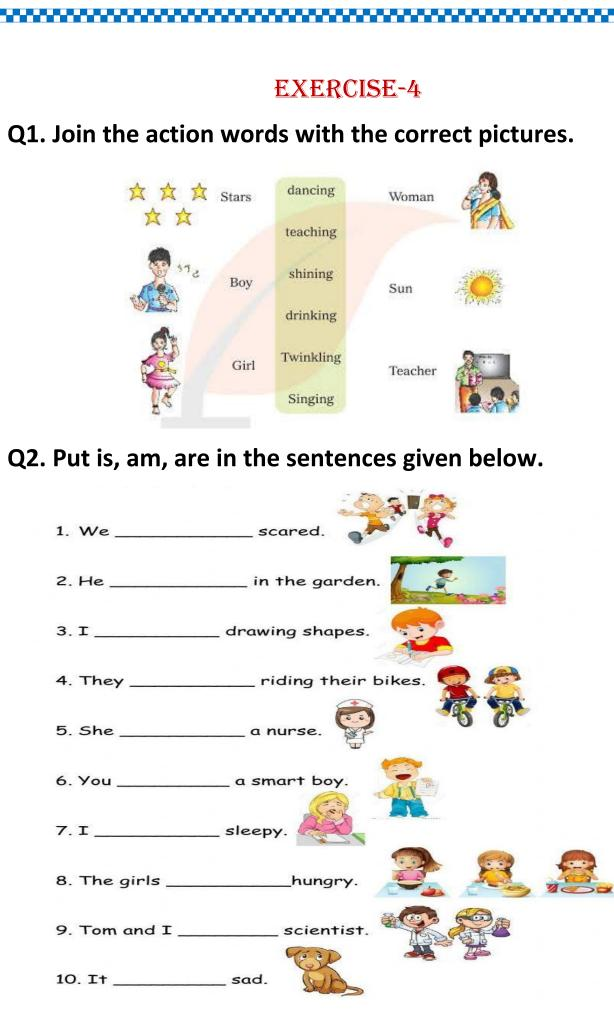
# Q. Use the words from the word bank to finish each sentence.

gate cake vase rake tape game cave cage I can play a Did you close the? The is pretty. Put the bird in its? I like my birthday? The bear is in the? Use the to clean! Do you see the?
I can play a?
Did you close the?
Do you see the?

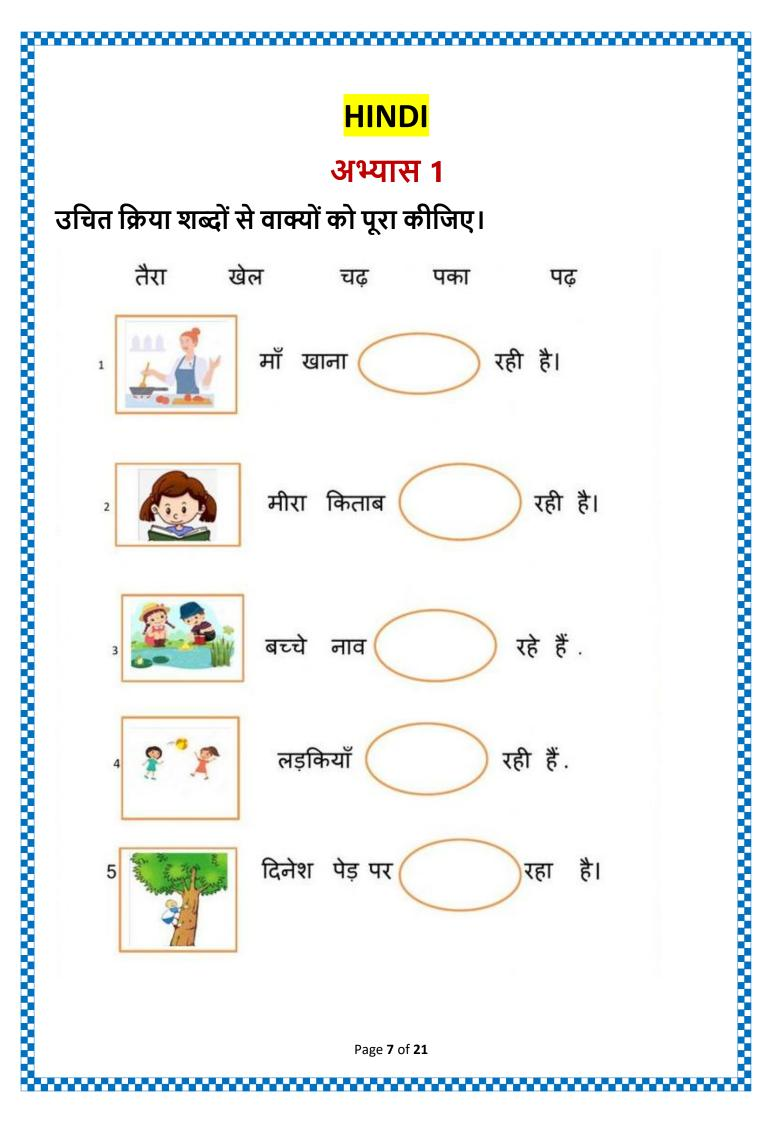


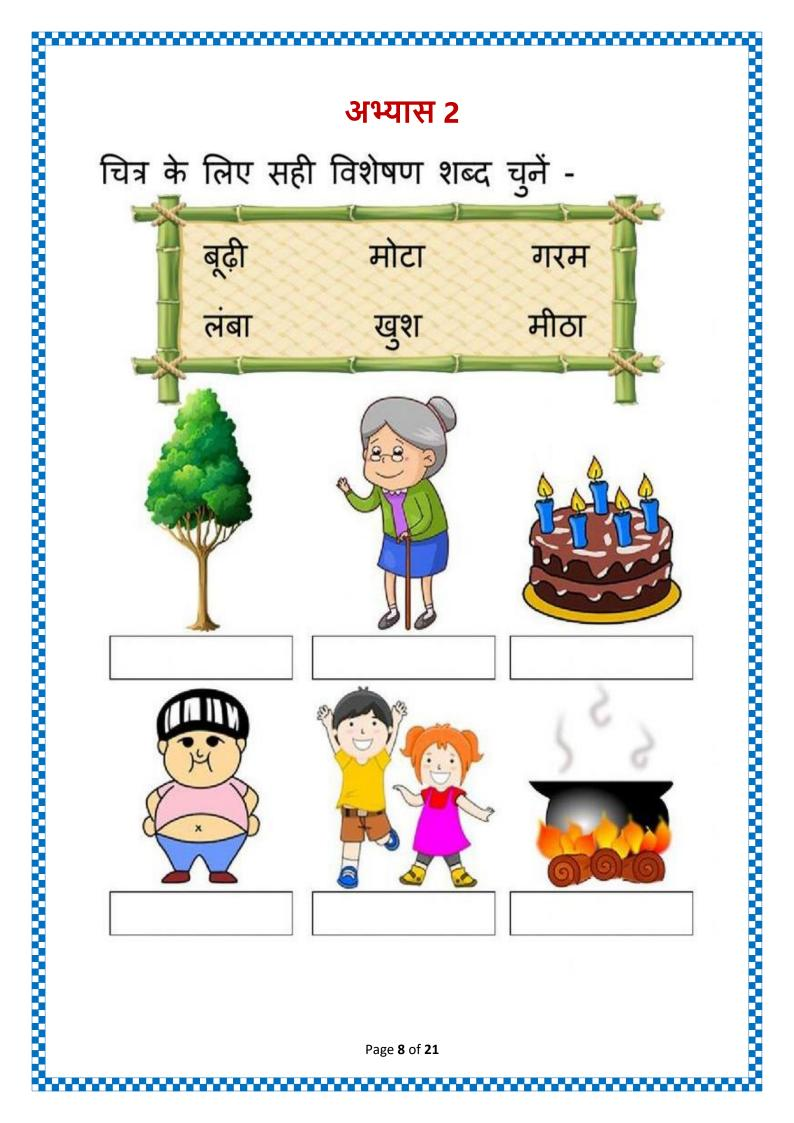


EXERCISE-3

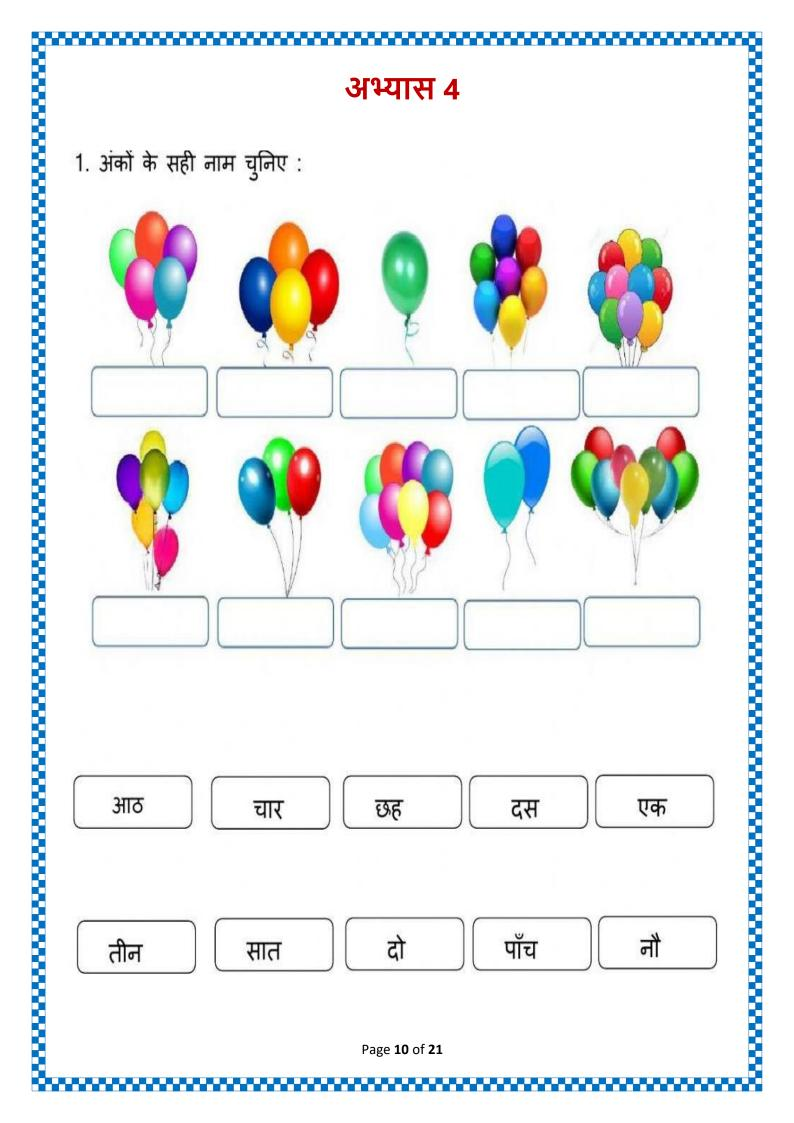


Page 6 of 21





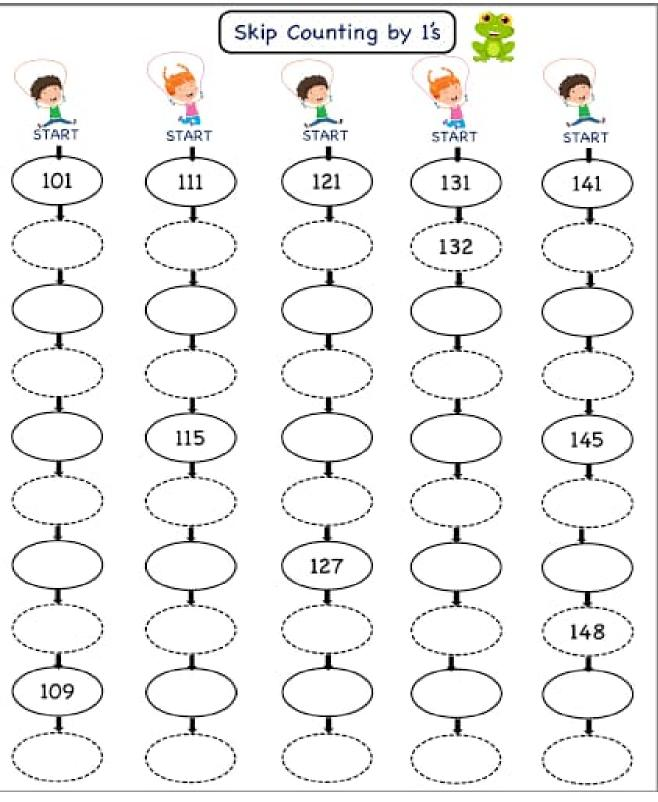


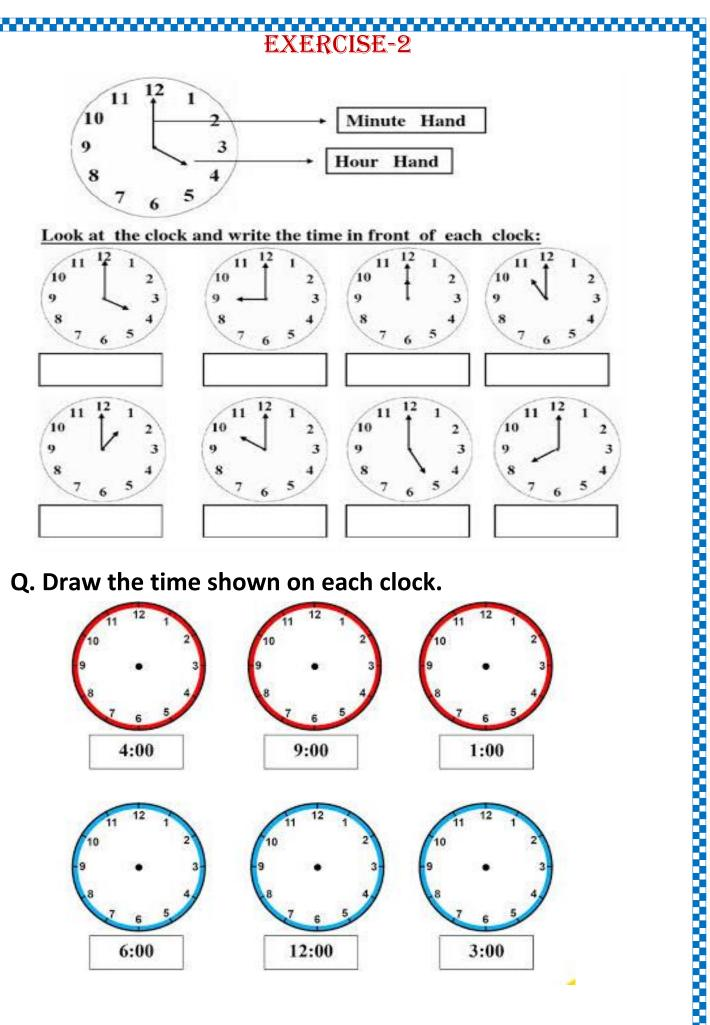


## <mark>MATHS</mark>

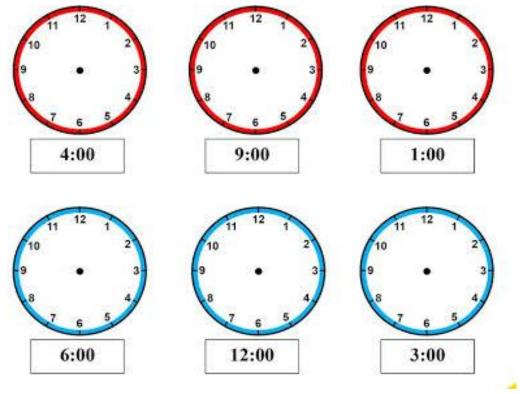
#### **EXERCISE-1**

#### Q. Complete the following table.





#### Q. Draw the time shown on each clock.



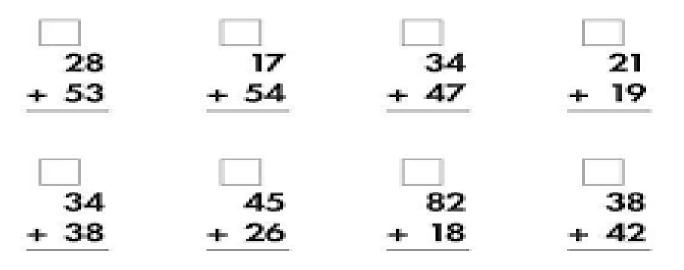
Page 12 of 21

#### **EXERCISE-3**

#### Q. Complete the dodge table.

1)	9 × 8	=
2)	4 × 8	=
3)	10 × 8	=
4)	8 × 8	
5)	2 × 8	=
6)	4 × 8	=
7)	7 × 8	=
8)	$1 \times 8$	=
9)	5 × 8	=
10)	9×8	

#### 2 digit addition



Page **13** of **21** 

-		
P		
_		
í .		

# EXERCISE-4 What Day Comes After

What day comes after Sunday \_\_\_\_\_

What day comes after Friday \_\_\_\_\_

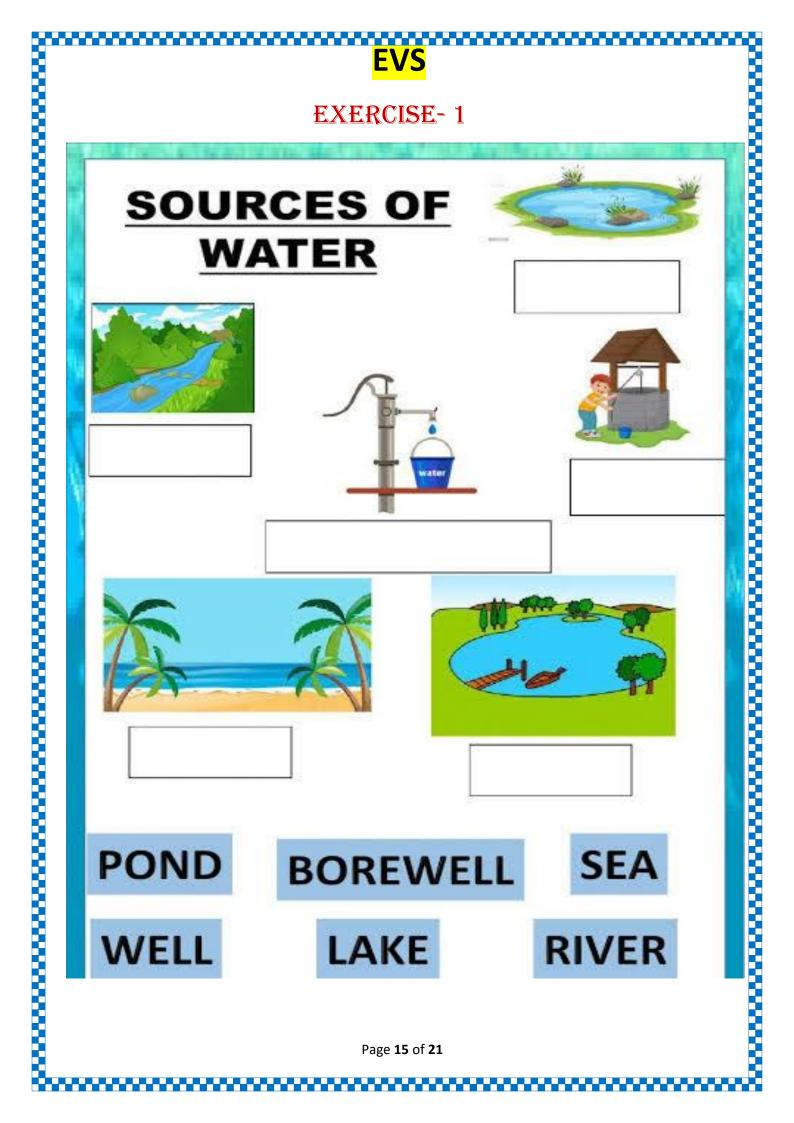
What day comes after Tuseday \_\_\_\_\_

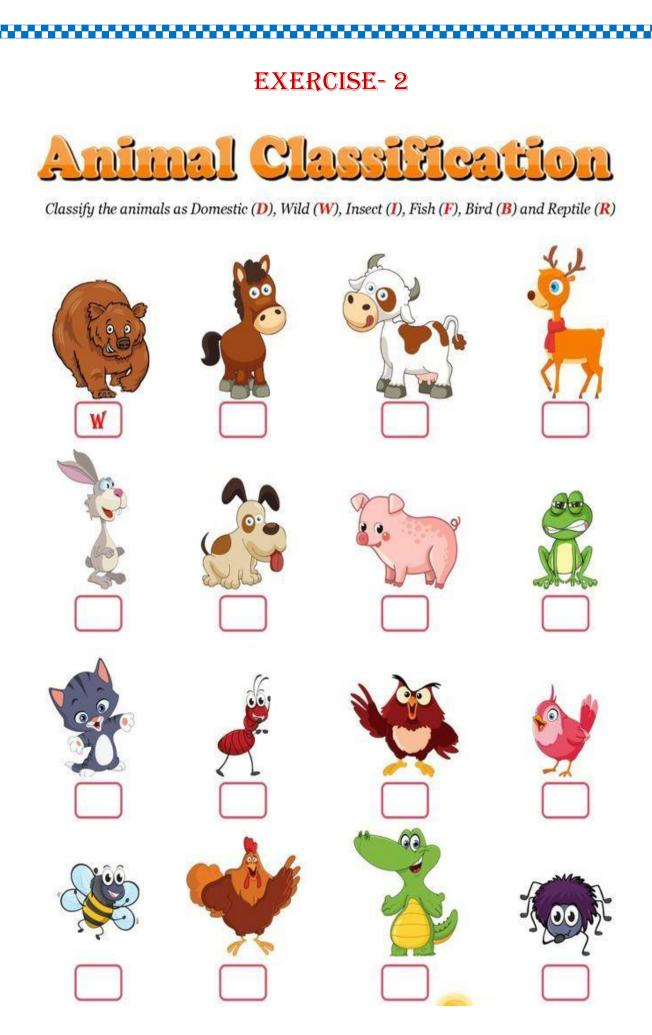
What day comes after Thursday\_\_\_\_\_

What day comes after Saturday\_\_\_\_\_

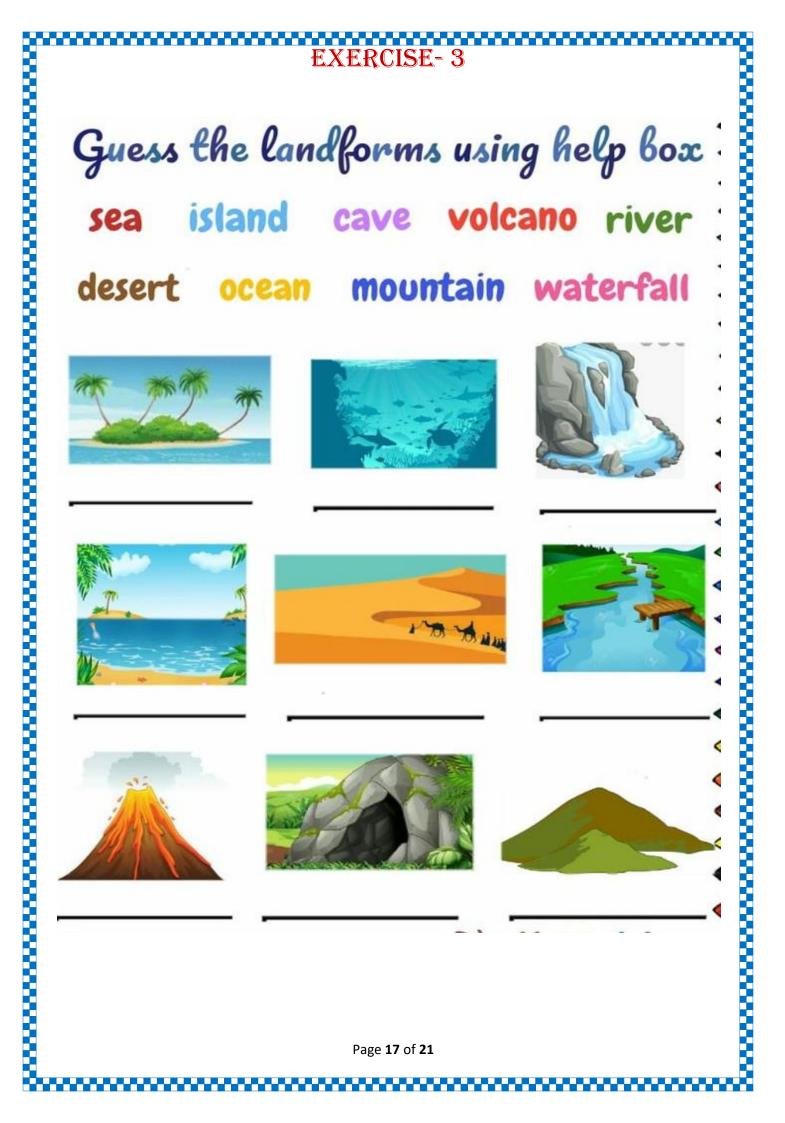
What day comes after Wednesday

What day comes after Monday\_\_\_\_\_





Page 16 of 21



## How is the Weather?

EXERCISE-4

Answer the questions using the weather words.





How is the weather today? It's





How is the weather today? It's \_\_\_\_\_

How is the weather today? It's \_\_\_\_\_

How is the weather today? It's \_\_\_\_\_



How is the weather today? It's \_\_\_\_\_



How is the weather today? It's \_\_\_\_\_





ART



Page **19** of **21** 

Enjoy the winter vacation with fun filled indoor and outdoor activities. Along with fun and play kindly reinforce the work done in academics. **ENGLISH** 

- Paste and write their names of any 5 action words, 5 nouns, 5 Describing words in your scrapbook.
- Write 4 sentences of each IS, AM, ARE.
- Write one page of writing on a daily basis.

• Make a chart and learn the phonic sounds as given below-

Phonic English words sound in Hindi

A	-	ऐ	- APPLE	E N	-	न	-	Nest
B		ब	- Bat	0	-	ओ	-	Owl
С		क	- Cat	Ρ	-	प	-	Parrot
D	-	ड	- Dog	Q	-	क्व	-	Queen
Ξ	-	ए	- Egg	R	-	र	-	Rat
F	-	फ	- Fan	S	-	स	-	Sun
G	-	ग	- Goat	т	-	ਟ	-	Tent
H	-	ह	- Hen	U	-	अ	-	Umbrella
1	-	इ	- Ice, In	k V	-	व	-	Van
J	-	ज	- Jug	W	-	वाँ	-	Web
K	-	क	- Kangr	00 X	_	क्स	-	Box
L	-	ल	- Lion		_			Yak
M	-	म	- Mango	ż	_			Zoo
				and the second sec		+		

#### HINDI

- •प्रतिदिन एक पेज सुलेख लिखें।
- •सप्ताह के दिनों के नाम दो बार पुस्तिका में करें।
- सारंगी पुस्तिका में से 50 कठिन शब्द लिखें।

#### MATHS

- Make a paper clock.
- •Learn and write number names 41 to 80 and tables up to 10.
- •Do backward counting 101 to 300.

#### EVS

•Write a poem on stars in the space in your scrap book. (Ch. High Above in the Sky)

•Observe stars patterns in the night sky and identify the patterns, draw and write their names in scrap book. .(Ch. High Above in the Sky)

•Take some seeds of grams and sow them in a pot with the help of your parents. Water them regularly and notice how much time they take to grow. (Ch. Plant World)

Wish you a very happy and prosperous Christmas and new year to my beloved kids!





Page **21** of **21**